

# Extend Your Comfort *Outdoors*

Platinum Smart-Heat<sup>™</sup> Collections Guide

Platinum Collection

COLLECTION OPTIONS: Gas | Electric | Marine-Grade

# Contents

Design & Integration	6
Selecting Your Fuel Source	7
Platinum Smart-Heat Electric	8
Platinum Smart-Heat Electric Marine	14
Platinum Smart-Heat Gas	. 19
Performance	. 25
Sustainability	26
Collection Lineup	27
Complimentary Outdoor Heating Design Service	29
Contact	31

# Bromic is globally recognized as the leader in outdoor heating.





CAROPARA CON



# Sleek, *Seamless*, & Modern.

The ultimate in seamless slim-line outdoor heater design.

The award-winning Platinum Smart-Heat collection is specifically suited to beautifully integrate into design-focused spaces. Available with gas or electric fuel sources, black or white finishes, and a wide array of ceiling, wall, and flush-mounting options, the Platinum collection's low form factor is designed to offer a full-range solution to incorporate radiant heating into any space.

Looking for a heater that offers the most effective heating technology, sleek and modern design, and minimal light emission? You've found it.





# Design + Integration

Platinum Smart-Heat outdoor heaters are the perfect balance of performance, reliability, and beauty. We use tinted ceramic glass to seal the heater components from the elements, stainless steel to ensure the chassis stands the test of time, and have perfectly engineered the heater to virtually disappear into its surroundings. The competition doesn't even come close.



## **Platinum Electric**

Unequivocally, the best recessed heater in the market. Made of durable 304 stainless-steel, and available in both black and white with three heat outputs and sizes (2300W, 3400W and 4500W), this slim-line premium heater was specifically designed for perfect architectural integration into any space.



## Platinum Electric Marine

Made of high-quality, AISI316 stainless-steel, Bromic Platinum Smart-Heat<sup>™</sup> Electric Marine heaters were specifically engineered to provide superior resistance to the corrosive elements of coastal and marine environments.



## Platinum Gas

The signature black ceramic surface of the Bromic Platinum Smart-Heat™ Gas series projects radiant heat deep into your outdoor area (up to 215ft<sup>2</sup>) and successfully overcomes winds of up to 12mph. Available in both natural gas and propane fuel sources, this series provides optimal coverage for higher ceilings and colder climates.

# Selecting Your Fuel Source

As the only manufacturer that offers outdoor heating solutions in natural gas, propane, and electric fuel sources, the fuel selection criteria can offer important advantages in your specific application. Here are three areas to consider in your design plan.



## Climate

The physical location and placement of your heaters can leverage significant efficiency based on the fuel type.

### PLATINUM ELECTRIC

- Ideal for enclosed and semi-enclosed applications.
- Its environmentally sealed design protects from wind and offers superior longevity.

### PLATINUM ELECTRIC MARINE

 The most advanced heater available to protect from the corrosive exposure of marine and coastal applications.

#### PLATINUM GAS

- Ideal for colder environments with high ceilings and big power requirements.
- Requires ventilation, is more susceptible to wind and is not dimmable.

## Clearances

How you integrate your heaters into your space is largely dictated by the clearances each fuel source requires. No matter the fuel source, a minimum mounting height of 96" is required in clearance from the floor to the bottom surface of the heating solution.

#### PLATINUM ELECTRIC

 Standard and Low Clearance Recess Kits available for flush-mount installation.

### PLATINUM ELECTRIC MARINE

 Standard and Low Clearance Recess Kits available for flush-mount installation.

#### PLATINUM GAS

• Requires 14" of ceiling clearance with optional heat reflector, 36" of vertical clearance without reflector.

## Cost

Operational fuel costs can have a significant impact on high use applications like Restaurants and Hospitality. Fuel costs can vary by locale.

#### PLATINUM ELECTRIC

 ±\$1.84 per hour to heat a 400ft<sup>2</sup> patio

### PLATINUM ELECTRIC MARINE


±\$1.84 per hour to heat
400ft<sup>2</sup> patio

#### PLATINUM GAS

±\$1.06 per hour to heat
400 ft<sup>2</sup> patio

# Platinum Smart-Heat Electric

Available in black and white, our Platinum Smart-Heat Electric heater is specifically suited for low-clearance and designfocused spaces. With its low-form, environmentally sealed, high-quality 304 stainless steel chassis and tinted ceramic-glass screens, this heater spreads comfort evenly, all while minimizing light emissions. This durable, award-winning design virtually disappears into its surroundings, blending seamlessly into the background with our recessed mounting solutions.



# Specifications

Reference the specification guide below to help you select the correct solution for your needs.

MODEL NUMBER	2300W SERIES	3400W SERIES	4500W SERIES
PRODUCT CODES PLATINUM ELECTRIC	BH0320003   BH0320007 BH0320019   BH0320020	BH0320005   BH0320008 BH0320021   BH0320022	BH3622000   BH3622004 BH3622001   BH3622005
PRODUCT CODES PLATINUM ELECTRIC MARINE	BH0320015   BH0320017 BH0320023   BH0320024	BH0320016   BH0320018 BH0320025   BH0320026	BH3622002   BH3622006 BH3622003   BH3622007
FUELTYPE	ELECTRIC	ELECTRIC	ELECTRIC
COLOR	BLACK   WHITE	BLACK   WHITE	BLACK   WHITE
HEAT AREA	65FT <sup>2</sup>	108FT <sup>2</sup>	143FT <sup>2</sup>
RATED CURRENT**	220 - 240V/9.6A 208V/11.1A	220 - 240V/14.2A 208V/16.3A	220 - 240V/18.8A 208V/21.6A
MINIMUM FLOOR CLEARANCE	WALL 72"   CEILING 96"	WALL 72"   CEILING 96"	WALL 72"   CEILING 96"
MOUNTING OPTIONS			
CEILING MOUNT	INCLUDED	INCLUDED	INCLUDED
WALL MOUNT	INCLUDED	INCLUDED	INCLUDED
RECESS KIT   FLUSH MOUNT	$\checkmark$	$\checkmark$	$\checkmark$
CEILING RECESS KIT PRODUCT CODES	BH3130017	BH3130027	BH3623000
NEW RECESS KIT   LOW CLEARANCE	$\checkmark$	$\checkmark$	$\checkmark$
LOW CLEARANCE RECESS KIT PRODUCT CODES	BH3623009	BH3623008	-
CEILING POLE EXTENSION	$\checkmark$	$\checkmark$	$\checkmark$
CEILING POLE (2') PRODUCT CODE	BH3130023-1	BH3130023-1	BH3623020
CEILING POLE (4') PRODUCT CODE	BH3130024-1	BH3130024-1	BH3623021
FREESTANDING	-	-	-
CONTROL OPTIONS			
ON   OFF	$\checkmark$	$\checkmark$	$\checkmark$
ON   OFF PRODUCT CODE	BH3130010-2	BH3130010-2	BH3130010-2
DIMMER	$\checkmark$	$\checkmark$	$\checkmark$
DIMMER PRODUCT CODE	BH3130011-2	BH3130011-2	BH3130011-2
MASTER REMOTE *	$\checkmark$	$\checkmark$	$\checkmark$
MASTER REMOTE PRODUCT CODE	BH3130012-2	BH3130012-2	BH3130012-2

\* Control up to six zones of heaters with unlimited heaters per zone from a single remote control. Dimmer control required. Works with dimming controllers. Remote control operates within 100ft of heaters.

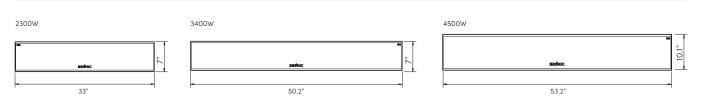
\*\* Available in 208V and 220-240V configurations.

Measurements displayed within this document are for reference only, for complete requirements see the installation/user manual. Bromic takes no responsibility for incorrect or non-compliant installations. All measurement in this document are displayed in inches.

# Dimensions

With a wide range of sizes available, find the ideal heater to suit your outdoor space.

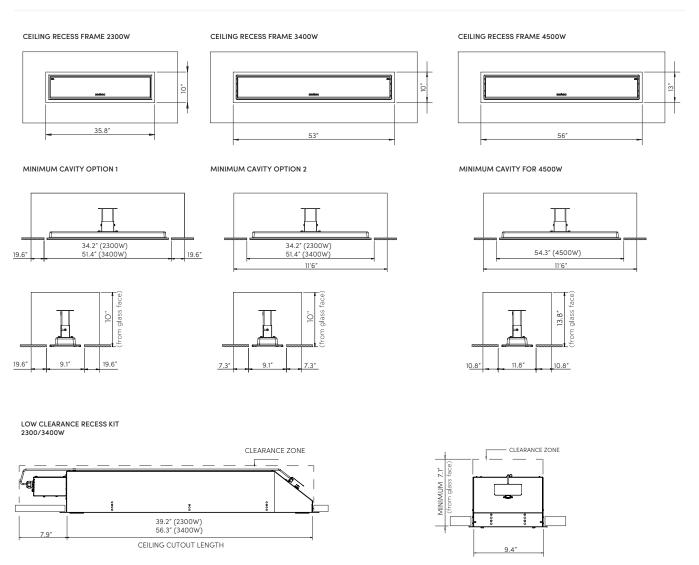
### PROFILE



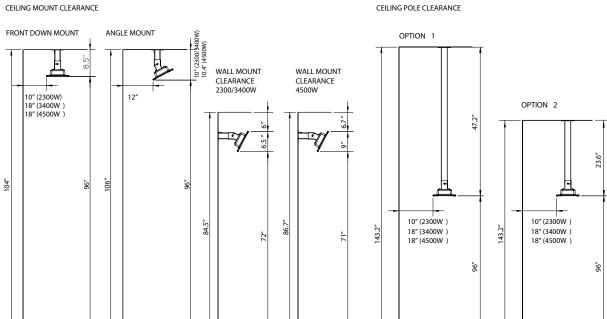
# **Mounting Options**

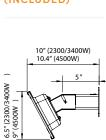
With a wide array of mounting options, Bromic offers solutions to compliment any decor and provide functionality for ambiance and comfort.

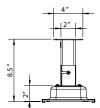
#### **CEILING RECESS**



#### **CEILING & WALL MOUNT**







#### WALL BRACKET (INCLUDED)

**CEILING BRACKET** (INCLUDED)







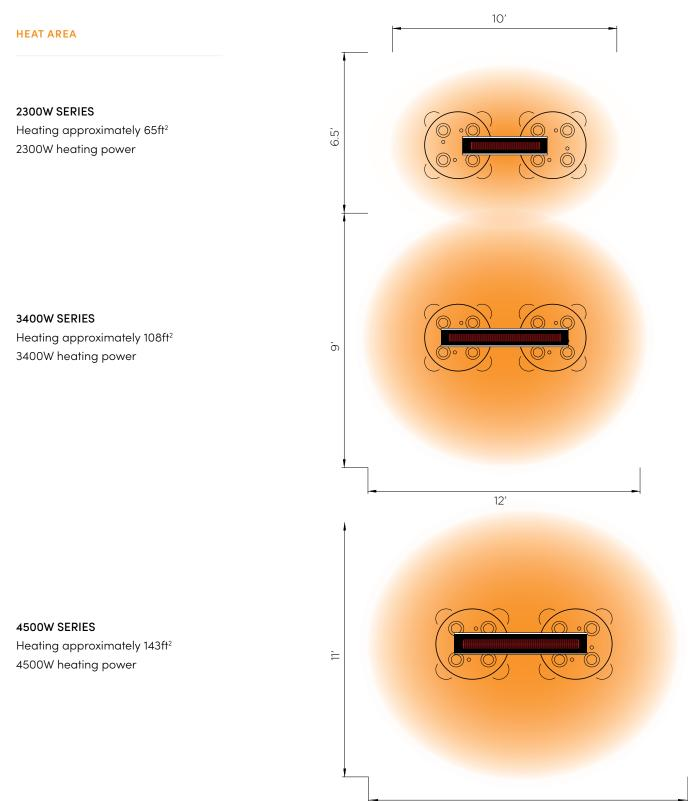
**CEILING MOUNT** 

WALL MOUNT

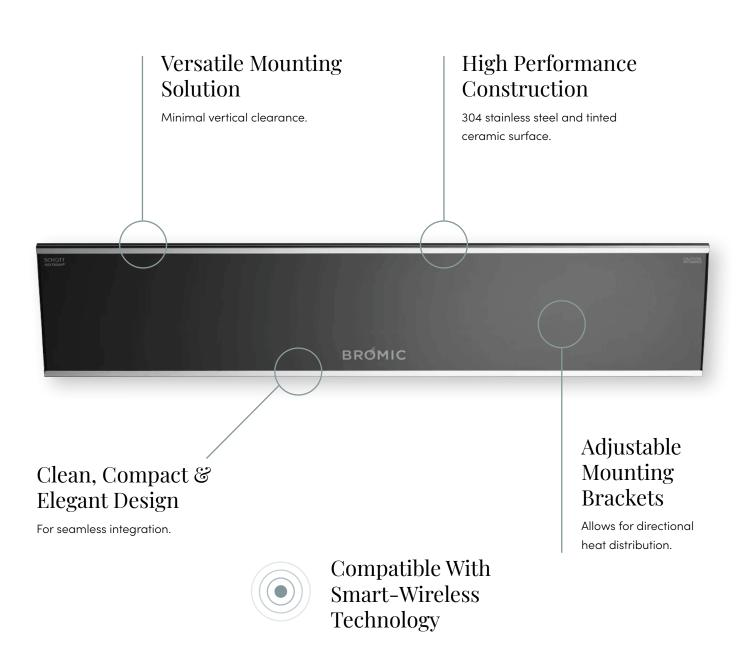
FLUSH-MOUNT

# Heat Distribution

Creating ideal comfort levels, Bromic heaters offer a variety of heat distribution options to suit your outdoor heating needs.



# Features & Benefits




# Platinum Smart-Heat Electric Marine

Made of high-quality, AISI316-grade stainless steel, our Platinum Electric Marine heaters were specifically engineered to provide superior resistance to the corrosive elements of marine and coastal environments.

The ideal heating solution to enrich the comfort experience for owners of coastal residences, super-yachts, and guests aboard cruise ships, this exceptional heater is backed by an industryleading 5-year warranty.

Available in a white or black finish, the tinted ceramic glass surface spreads radiant heat evenly across large areas while minimizing light emission.



# Specifications

Reference the specification guide below to help you select the correct solution for your needs.

MODEL NUMBER	2300W SERIES	3400W SERIES	4500W SERIES
PRODUCT CODES PLATINUM ELECTRIC MARINE	BH0320015   BH0320017	BH0320016   BH0320018	BH3622002   BH3622006
FUELTYPE	ELECTRIC	ELECTRIC	ELECTRIC
COLOR	BLACK   WHITE	BLACK   WHITE	BLACK   WHITE
HEAT AREA	65FT <sup>2</sup>	108FT <sup>2</sup>	143FT <sup>2</sup>
RATED CURRENT**	220 - 240V/9.6A	220 - 240V/14.2A	220 - 240V/18.8A
MINIMUM FLOOR CLEARANCE	WALL 72"   CEILING 96"	WALL 72"   CEILING 96"	WALL 72"   CEILING 96"
MOUNTING OPTIONS			
CEILING MOUNT	INCLUDED	INCLUDED	INCLUDED
WALL MOUNT	INCLUDED	INCLUDED	INCLUDED
RECESS KIT   FLUSH MOUNT	$\checkmark$	$\checkmark$	$\checkmark$
CEILING RECESS KIT PRODUCT CODES	BH3130034	BH3130035	BH3623001
NEW RECESS KIT   LOW CLEARANCE	$\checkmark$	$\checkmark$	-
LOW CLEARANCE RECESS KIT PRODUCT CODES	BH3623011	BH3623010	-
CEILING POLE EXTENSION	$\checkmark$	$\checkmark$	$\checkmark$
CEILING POLE (2') PRODUCT CODE	BH3130046	BH3130046	BH3623022
CEILING POLE (4') PRODUCT CODE	BH3130047	BH3130047	BH3623023
FREESTANDING	-	-	-
CONTROL OPTIONS			
ON   OFF	$\checkmark$	$\checkmark$	$\checkmark$
ON   OFF PRODUCT CODE	BH3130010-1	BH3130010-1	BH3130010-1
DIMMER	$\checkmark$	$\checkmark$	$\checkmark$
DIMMER PRODUCT CODE	BH3130011-1	BH3130011-1	BH3130011-1
MASTER REMOTE *	$\checkmark$	$\checkmark$	$\checkmark$
MASTER REMOTE PRODUCT CODE	BH3130012-1	BH3130012-1	BH3130012-1

\* Control up to six zones of heaters with unlimited heaters per zone from a single remote control. Dimmer control required. Works with dimming controllers. Remote control operates within 100ft of heaters.

\*\* Available in 208V and 220–240V configurations.

Measurements displayed within this document are for reference only, for complete requirements see the installation/user manual. Bromic takes no responsibility for incorrect or non-compliant installations. All measurement in this document are displayed in inches.

# Dimensions

With a wide range of sizes available, find the ideal heater to suit your outdoor space.

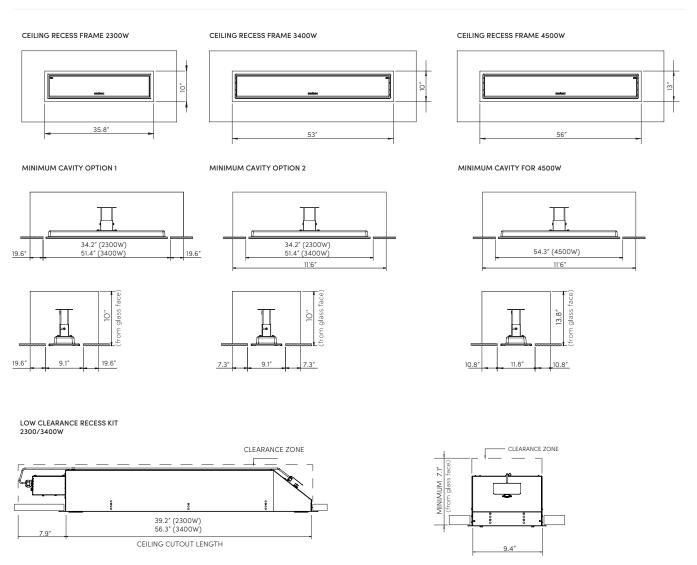
### PROFILE



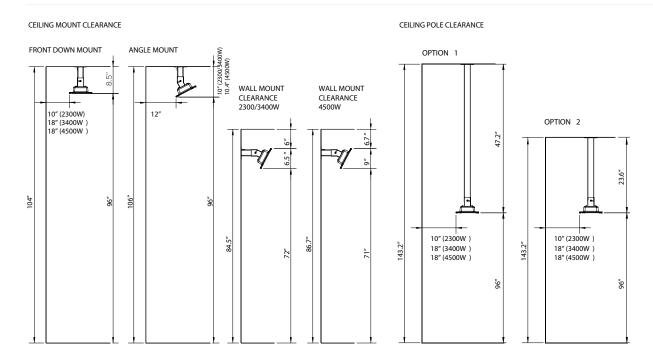
# **Mounting Options**

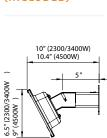
With a wide array of mounting options, Bromic offers solutions to compliment any decor and provide functionality for ambiance and comfort.

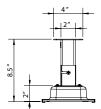
#### **CEILING RECESS**



#### CEILING & WALL MOUNT







WALL BRACKET (INCLUDED)

CEILING BRACKET (INCLUDED)



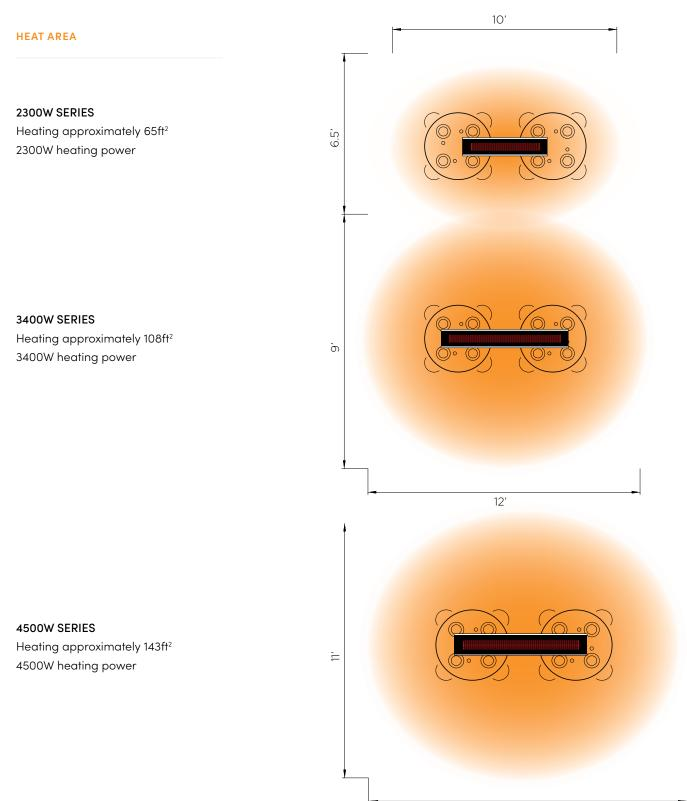
CEILING MOUNT

WALL MOUNT

FLUSH-MOUNT

# Heat Distribution

Creating ideal comfort levels, Bromic heaters offer a variety of heat distribution options to suit your outdoor heating needs.



13'

# Features & Benefits

## Versatile Mounting Solution

Minimal ceiling recess clearance required and flush mounted design aesthetics.

## High Performance Stainless-Steel Construction

Premium 316 grade stainless steel suitable for marine and coastal environments.

BRŐMIC

## Clean, Compact ど Elegant Design

Minimized light emissions and easy to clean in a black or white finish.



Compatible With Smart-Wireless Technology

## Sealed Element

Sealed compartment with thin film elements to prevent corrosion.

# Platinum Smart-Heat Gas

The Platinum Smart-Heat Gas heater series spreads heat and comfort evenly across all spaces, with a soft and soothing red glow. Available in two sizes (23,600 BTU & 39,800 BTU), with both propane and natural gas options, this high performing heater is ideal for well-ventilated spaces and colder climates. With it's wide selection of brackets and pole mounts, the Platinum Gas heater offers the optimum level of heat in any space. Built with premium materials and designed with elegance, there is no compromise on performance, reliability and beauty.



# Specifications

Reference the specification guide below to help you select the correct solution for your needs.

MODEL NUMBER	300 SERIES	500 SERIES
PRODUCT CODE	BH0110002-1   BH0110001-1	BH0110004-1   BH0110003-1
FUELTYPE	LPG   NG	LPG   NG
COLOR	BLACK   STAINLESS	BLACK   STAINLESS
HEAT AREA	160FT <sup>2</sup>	215FT <sup>2</sup>
RATED CURRENT	110V/2A	110V/2A
MINIMUM FLOOR CLEARANCE	96″	96″
OUTPUT	23,600 BTU	39,800 BTU
MOUNTING OPTIONS		
CEILING MOUNT	$\checkmark$	$\checkmark$
WALL MOUNT	$\checkmark$	$\checkmark$
RECESSED   FLUSH MOUNT	-	-
CEILING POLE MOUNT	$\checkmark$	$\checkmark$
FREESTANDING	-	-
CONTROL OPTIONS		
ON   OFF	$\checkmark$	$\checkmark$
ON   OFF PRODUCT CODE	BH3130010-1	BH3130010-1
DIMMER	$\checkmark$	$\checkmark$
MASTER REMOTE	-	-

Measurements displayed within this document are minimum requirements for installation.

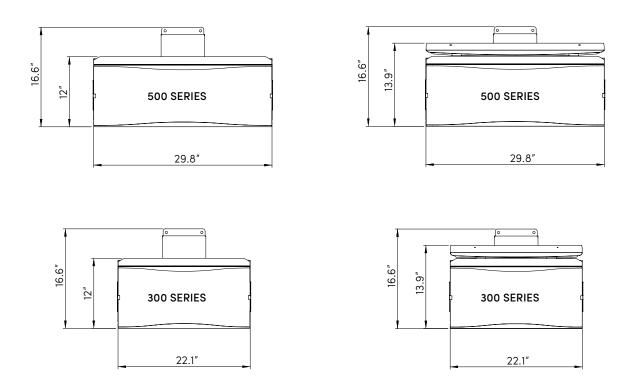
Bromic takes no responsibility for incorrect or non-compliant installations.

All measurement in this document are displayed in inches.

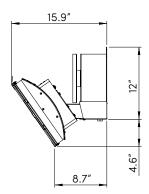
# Dimensions

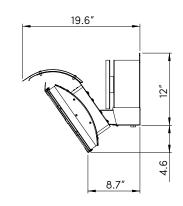
With a wide range of sizes available, find the ideal heater to suit your outdoor space.

#### FRONT PROFILE



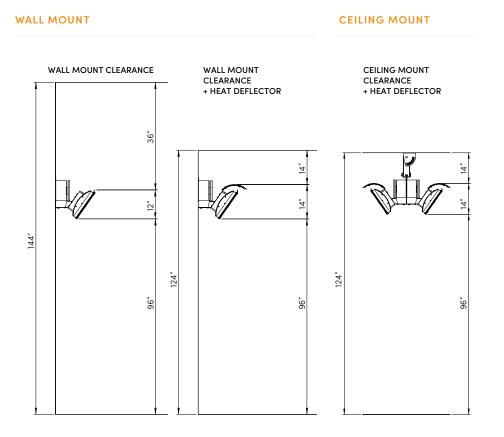
#### SIDE PROFILE



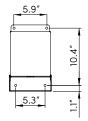


# **Mounting Options**

With a wide array of mounting options, Bromic offers solutions to compliment any decor and provide functionality for ambiance and comfort.

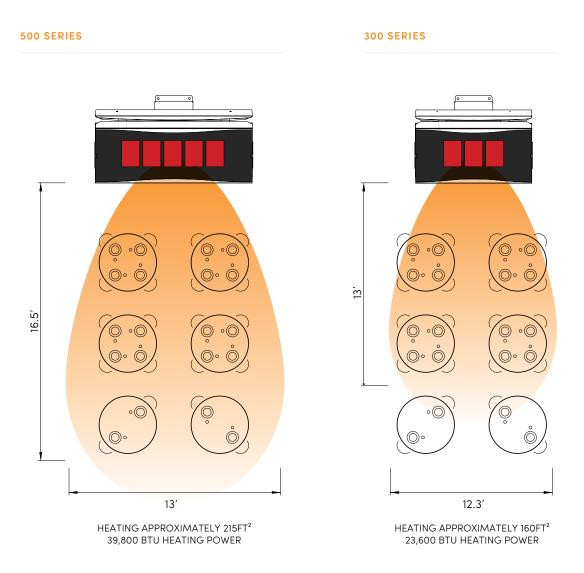


#### WALL BRACKET

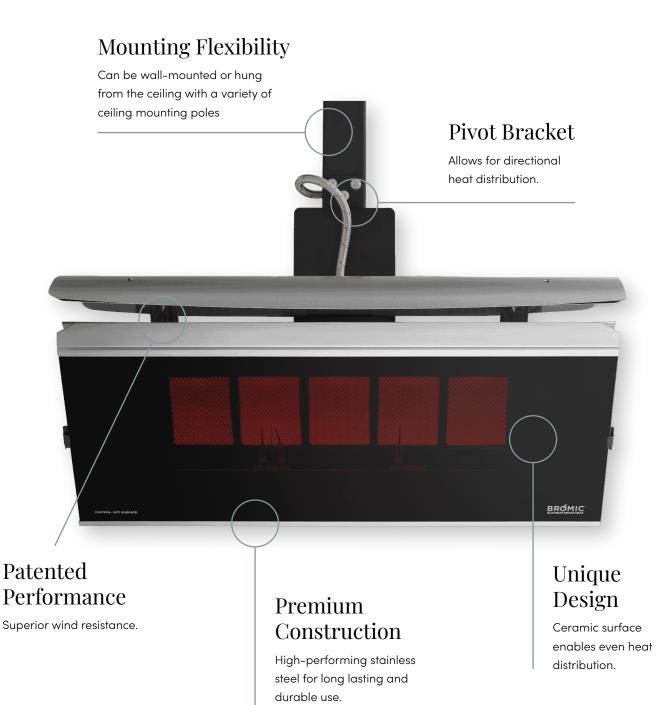


# Heat Distribution

Creating ideal comfort levels, Bromic heaters offer a variety of heat distribution options to suit your outdoor heating needs.



# Features & Benefits



# Performance, Reliability & *Beauty*

Bromic outdoor heaters are recognized all over the world for superior design and performance. From luxury hotels and leading restaurants to distinguished residential outdoor kitchens and exquisite backyards, Bromic outdoor heaters deliver the comfort and ambiance needed to elevate the outdoors.

Available in our distinctive collections, every Bromic outdoor heater is constructed from premium materials to deliver outdoor heating products that provide the perfect balance of performance, reliability and beauty.



# Sustainability

## The environment has a heating partner.

Bromic is committed to utilizing sustainable design principles. Leveraging outdoor spaces for dining, working, and congregating is a design priority for leading architects around the world and the global pandemic has taught us that outdoor spaces are some of the safest, healthiest, and most necessary elements in both residential and commercial contexts.

The tenants of sustainability are to reduce consumption of non-renewable resources, minimize waste, and create healthy, productive environments.

## SUSTAINABLE DESIGN PRINCIPLES INCLUDE THE ABILITY TO:

• Optimize site potential

- Enhance indoor environmental quality
- Minimize non-renewable energy consumption
- Optimize operational and maintenance practices
- Use environmentally preferable products

Utilizing a sustainable design philosophy encourages decisions at each phase of the design process that will reduce negative impacts on the environment and the health of the occupants, without compromising the bottom line.

We continue our commitment to building increasingly efficient outdoor heaters that don't waste energy by heating the air, but rather, heating people with radiant technology. While many competitors' heaters may last only a season or two, Bromic heaters continue to provide warmth and comfort year-after-year, even in commercial environments.



# Explore our collection lineup



## Eclipse

Available in seven unique mounting options, including portable, the Eclipse Smart-Heat™ Electric collection adds style, warmth and light to designfocused outdoor spaces.



## Platinum

With both gas and electric models to choose from, the Platinum Smart-Heat™ collection features premium ceramic glass fascias and stainlesssteel frames for a sleek and timeless look.



## Tungsten

Our Tungsten Smart-Heat™ gas and electric outdoor heaters come in a stylish, industrial design with a wide selection of heat output and mounting options, including portable.





# $\star$ $\star$ $\star$ $\star$

*Very easy to install and it probably is the best looking NG heater I have seen.* 

DAVID CHEN Homeowner | United States

# *Complimentary* Outdoor Heating **Design Service**

Gas or electric? How many heaters do I need? Where should I mount them? We can help you answer each of these questions. Leverage free, yes, free-professional design services from the technical experts at Bromic Heating.

## Your Dedicated Designer

Work one-on-one with a Outdoor Heating design professional from start to finish.

## **2D Heating Space Map**

We will work with your architectural plans or site images to ensure that your space is optimally heated.

## Part Order List

From mounting options to smart home controls, we'll detail exactly what you should order. We can even connect you to a retail partner if you desire.

### **Your Heating Diagram**

aximum comfort and heat generation, we recommend placing the (s) closest to your seating areas, while ensuring compliance with ou BROMIC



## Recommended Heating Solution

#### area, we recommend the PLATINUM SMART-For your area, we recommend the PLATINUM SMART-HEAT™ ELECTRIC 2300/3400W/4500W BLACK/WHITE

#### PRODUCT OVERVIEW

Installation: Heaters to be mounted between 2400-2700mm above finished floor to optimise heat output. Heaters can be angled at 28 degrees (either side) with the provided mounting bracket. Dimensions: 2400W (WxDxH) 840 × 182 × 54mm / 3400W (WxDxH) 1275 × 182 × 54mm / 4500W (WxDxH) 1351 x 257 x 54mm

- Consumption. Platinum Electric heaters are available for use with zzo/z40V. The heaters use a ceramic glass front and unique element technology to produce a more efficient heater. Each 2300W heater pulls 9.6Amps (on 220/240V)
- Each 3400W heater pulls 14.2Amps (on 220/240V)
- Each 4500W heater pulls 18 8Amps (on 220/240V)
- Controls. Each heater needs its own controller, of which we offer two options: Option 1: Dimmer Control provides full incremental heat output (from 100%-05) with remo control buttons pre-set at 100%, 75%, 50%, 25%. One 42-Channel Master Remote can be us control all heaters from one single location.
- Option 2: On/off Control controls two heaters in an on/off mode atively, heaters can be hard-wired to a wall switch

BROMIC



## **REQUEST YOUR COMPLIMENTARY DESIGN**





The heaters were installed a month ago and the results exceed our expectations! They look outstanding, blending into the feel of the porch perfectly.

MICHAEL ZIMMERMAN Minnesota

# Contact



AIA Continuing Education Provider

Expand your expertise in designing outdoor heating projects with our AIA certified online courses. BROMICUNIVERSITY.COM

#### UNITED STATES

7595 Irvine Center Drive, Ste. 100 Irvine, California 92618

1 (800) 301-1293

### FOLLOW US:

o f in 🖸

#### EUROPE

Newtonlaan 115 3584 BH Utrecht Netherlands

### AUSTRALIA

10 Phiney Place Ingleburn NSW 2565